


Equities

AUSTRALIA

Top Ranking Horses ✓

Number	Horse Name	Odds @ 6pm Mon
22	Lucia Valentina	\$7.10
24	Signoff	\$11.30
3	Fawkner	\$7.90
11	Mutual Regard	\$9.90
1	Admire Rakti	\$6.70
5	Protectionist	\$9.80

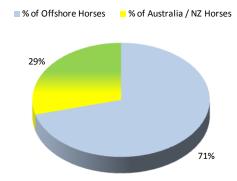


Bottom Ranking Donkeys x

Number	Horse Name	Odds @ 6pm Mon
17	Mr O'Ceirin	\$118.70
20	Opinion	\$97.20
6	Sea Moon	\$0.00
13	Willing Foe	\$47.80
7	Seismos	\$47.20
23	Unchain My Heart	\$63.00

Source: Macquarie Research, Race TAB, November 2014

Foreign entrants continue to dominate the field



Source: Macquarie Research, Race TAB, November 2014

Analyst(s)

John Conomos, CFA

+61 2 8232 5157 john.conomos@macquarie.com Werner Fortmann

+612 82379642 werner.fortmann@macquarie.com Jeremy Lamplough

+612 8232 1060 jeremy.lamplough@macquarie.com **Thomas Guillet**

+61 02 8232 8931 thomas.guillet@macquarie.com

3 November 2014 Macquarie Securities (Australia) Limited

Melbourne Cup Quant Style

Quality Offshore exposure

Event

The first Tuesday in November has arrived and the Macquarie Quant team have focussed their factor model on Flemington, transforming racing stats into traditional Quant signals to rank the runners in the race.

Impact

- Horses at the top of the model include Lucia Valentina, Signoff, Fawkner, Mutual Regard, Admire Rakti and Protectionist.
- Each year we look to the market to guide us and make slight tweaks to our model. The Australian economy continues to face the prospect of low growth as we transition from mining led growth to broader based, consumer and nonmining led growth. The market is clearly being divided into winners and losers and investors have been seeking growth exposure via offshore earners.
- International horses continue to dominate the Cup field with over 70% of runners coming from outside AU/NZ. (see chart on left) We place a tilt to proven international horses but still favour those who have Australian form (Quality, reliable horses).
- The Halloween announcement by the Bank of Japan to bolster quantitative easing also raised eyebrows here. A sharp drop in the yen gives a nice boost to AUD denominated prize money should Japanese owned, Admire Rakti repeat his performance in the Caulfield Cup. Do the Japanese owners have some influence here?

Strategy

- We adjust our strategy slightly this year to allow for the Japanese funny business. We firstly put an each way bet on Admire Rakti.
- We then revert to our traditional strategy. Placing a bet on the top horse in our model and going for the trifecta using the top quartile of horses. This best mirrors the way we (quants) approach equity investing. The best way to implement the trifecta strategy is via a 'box trifecta' on the top 6 horses in the model (see your local bookie for a description of this bet).

Factors used in the model

Quant Signal	Factor	Quant Signal	Quant Signal
Sentiment	Odds	Quality	Odds Dispersion
Momentum	Odds movement		Win %
	Form	Innovative Data / Other	Age, Barrier
Value	Avg prize money per race		Australian Form
			International Horse
Source: Macqua	arie Research, November 2014	4	

- We show the payoff to our historic strategy since 2007 inside. After a couple of years with no lollies we gained some redemption this year successfully picking the winner of the World Cup. However the poor results in recent Melbourne Cups are a timely reminder that this is still simply gambling!
- This model is not intended to be taken seriously. The Quant team has limited knowledge of horse racing and the purpose of this article is primarily fun.

Analysis

- Quant factors are the building blocks of quant 'styles', and styles are combined into models.
- For example, our Macquarie Alpha Model has over 120 factors that are grouped into 10 styles
 which are then weighted to form a single model rank (see report here).
- Here we take a similar approach, using the 5 most important quant styles:
 - 1. Value cheapness, what you get for the price
 - 2. Momentum what is working, what is getting better?
 - 3. Sentiment what everyone is looking for right now, what people like
 - 4. Quality what is the best, the most reliable?
 - 5. Innovative Data what other data sources gives us an information edge
- The table below shows the breakdown for each horse on each of the different factors we use in the model.

Fig 1 Detailed rankings of horses in the race

	DET	AILS					VALUE	SENTIMENT	MOMENTUM		QUALITY		OTHER			Aus	
Rank	#	Horse Name	os .	Age	Barrier	Odds	Prize Money	Odds	Odds Movement	Form	Odds Dispersion	Win %	Age	Barrier	Foreign	Form	Final Score
		MAX SCOR	E				5	20	17.5	15	10	10	5	5	2.5	10	100
1	22	Lucia Valentina	NZ	4	2	\$ 7.10	5.0	20	13.1	15.0	10.0	10.0	5.0	5.0	0.0	10.0	93.1
2	24	Signoff	IRE	5	16	\$ 11.30	3.8	20	17.5	15.0	7.5	10.0	5.0	0.0	2.5	10.0	91.3
3	3			7	9	\$ 7.90	5.0	20	17.5	11.3	10.0	10.0	0.0	5.0	0.0	10.0	88.8
4	11	Mutual Regard	IRE	6	12	\$ 9.90	2.5	20	17.5	15.0	10.0	10.0	2.5	5.0	2.5	0.0	85.0
5	1		JPN		8	\$ 6.70	5.0	20	13.1	7.5	10.0	5.0	0.0	5.0	2.5	10.0	78.1
5	5		GER	5	11	\$ 9.80	3.8	20	4.4	15.0	10.0	10.0	5.0	5.0	2.5	2.5	78.1
7	12	Who Shot Thebarman		6	13	\$ 15.20	3.8	15	8.8	11.3	7.5	10.0	2.5	5.0	0.0	10.0	73.8
8	8	Junoob	GB	7	7	\$ 30.60	2.5	15	4.4	11.3	10.0	7.5	0.0	5.0	2.5	10.0	68.1
9			GB	9	3	\$ 20.10	5.0	15	8.8	15.0	7.5	5.0	0.0	5.0	2.5	0.0	63.8
9	14	My Ambivalent	IRE	6	4	\$ 53.50	5.0	10	8.8	15.0	7.5	7.5	2.5	5.0	2.5	0.0	63.8
11		Araldo	GB	7	24	\$ 27.1	1.3	15	17.5	7.5	7.5	5.0	0.0	0.0	2.5	5.0	61.3
12		Brambles	NZ	6	21	\$ 56.80	3.8	10	4.4	11.3	5.0	7.5	2.5	0.0	0.0	10.0	54.4
13	-	Gatewood	GB	7	22	\$ 53.10	2.5	10	8.8	15.0	5.0	7.5	0.0	0.0	2.5	0.0	51.3
14		Royal Diamond	IRE	9	6	\$ 42.20	1.3	10	13.1	11.3	5.0	2.5	0.0	5.0	2.5	0.0	50.6
15	15	Precedence	NZ	9	20	\$ 35.80	3.8	15	17.5	3.8	2.5	2.5	0.0	0.0	0.0	2.5	47.5
15		Lidari	FR	6	10	\$ 59.80	2.5	5	8.8	3.8	7.5	5.0	2.5	5.0	2.5	5.0	47.5
17		Red Cadeaux	GB	9	15	\$ 15.00	5.0	15	13.1	3.8	5.0	2.5	0.0	0.0	2.5	0.0	46.9
17	18	Au Revoir	IRE	5	23	\$ 65.20	1.3	5	13.1	7.5	5.0	2.5	5.0	0.0	2.5	5.0	46.9
19	23	Unchain My Heart		8	5	\$ 63.00	1.3	5	17.5	7.5	2.5	2.5	0.0	5.0	0.0	5.0	46.3
20	7	Seismos	IRE	7	1	\$ 47.20	1.3	10	4.4	7.5	2.5	5.0	0.0	5.0	2.5	2.5	40.6
20	-	3	USA		17	\$ 47.80	2.5	10	4.4	11.3	2.5	7.5	0.0	0.0	2.5	0.0	40.6
22	-	Sea Moon	GB	7	18	\$ 	3.8	5	8.8	7.5	2.5	7.5	0.0	0.0	2.5	2.5	40.0
23		Opinion	IRE	6	14	\$ 97.20	2.5	5	4.4	3.8	5.0	2.5	2.5	5.0	2.5	5.0	38.1
24	17	Mr O'Ceirin	NZ	7	19	\$ 118.70	1.3	5	13.1	3.8	2.5	5.0	0.0	0.0	0.0	2.5	33.1

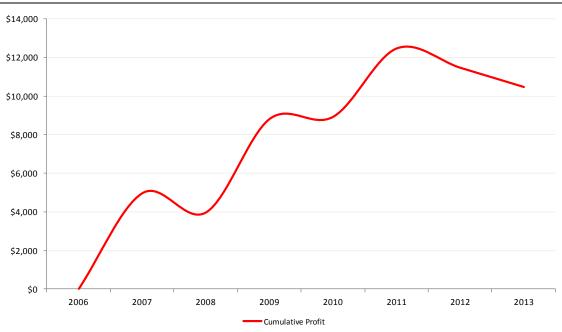
Source: Macquarie Research, Race TAB, November 2014

- Value / Yield is measured by average prize money per race as this represents the return of each horse.
- Momentum is measured by movement in the odds from opening prices until the latest available odds. The horses form in its last 5 starts is also a good indicator of the momentum in the horse.
- **Sentiment** is measured by the last available odds before publication as this is representative of the mood of the market.
- Quality is measured by odds dispersion amongst bookmakers to indicate the variance of the
 perceived value of the horses. We also measure the horses winning percentage to get a hit rate of
 the horse.
- Innovative / Other Data
 - ⇒ We use the Australian form to account for the large number of foreign horses in the field. If the horse has successfully raced, won or placed in Australia it receives a higher weighting (depending on result).
 - ⇒ We also took into account factors that made up previous winners of the Melbourne Cup. Starting barrier can give the horse an obvious advantage.
- According to historical analysis, winning horses are almost twice as likely to have started in one of the first 14 barriers. The age of the horse can also make a difference. Almost half of winners since 1861 have been aged four or five.

Historic Profitability of the model

- Our historic strategy involves a bet on the top pick in the model and also betting on the top quartile
 of horses for the trifecta. This mirrors the way we (quants) approach equity investing.
- Below we shows the profitability of betting a combined \$1000 on 2 bets in each of the years we've run the model:
 - ⇒ The top-ranked horse for a win
 - ⇒ A box-trifecta on the top six horses in the model.

Fig 2 Cumulative Profit on an annual \$1000 investment in Win/Box Trifecta Quant Strategy



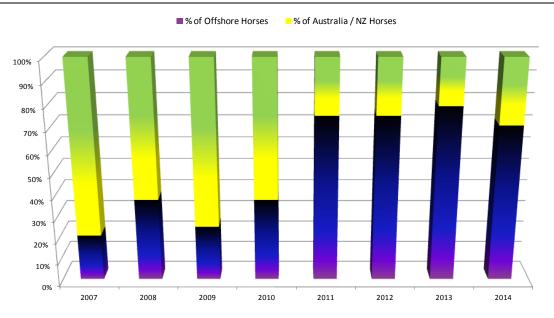
Source: Macquarie Research, Race TAB, November 2011

- The Macquarie Quant team first ran the Melbourne cup model in 2007. Taking a box trifecta on the Top 6 horses in the model in 2007 paid handsomely.
- In 2008, we warned to be wary of the 'Black Swan' and unfortunately our model yielded little success. At \$41, Viewed came from nowhere to win the cup. Most of the race favourites were left behind.
- In 2009, Shocking was at the top of our model and took out the race.
- 2010 saw Americain bring home the bacon. Whilst the horse was not our top pick the box trifecta paid off again with odds of roughly \$250-\$300 depending on your location.
- 2011 left us on the edge of our seats with Dunaden winning only by the slightest of margins paying \$9.10. Red Cadeaux came from nowhere and was actually ranked near the bottom of our model.
- We were taken by surprise in 2012 with Green Moon taking out the race and Jakkalberry coming from nowhere to make up the top 3. Thankfully our model remains profitable over the long term.
- 2013 also proved a tough year for punters. For the first time in 8 years the favourite came through (which was not our top pick) and Red Cadeaux also proved a thorn in our side preventing the trifecta.

2014 Strategy - More of the same with a slight change

 Each year we adjust our model slightly looking to the market for inspiration. The strength of the Australian dollar continues to make the prize money attractive to foreign horses and we continue to see international horses dominating the field of the Melbourne cup. (chart below).

Fig 3 Increased dominance of foreign entrants in the Melbourne cup field



Source: Macquarie Research, November 2014

- The Australian economy continues to face the prospect of low growth as we transition from mining led growth to broader based, consumer and non-mining led growth. Our equity strategy team recently reiterated this in and their stock preferences. The market is clearly being divided into winners and losers and investors have been seeking growth exposure via offshore earners. We place a tilt to proven international horses but still favour those who have Australian form (Quality, reliable horses).
- The Halloween announcement by the Bank of Japan also raised eyebrows here. A sharp drop in the yen gives a nice boost to AUD denominated prize money should Japanese owned, Admire Rakti repeat his performance in the Caulfield Cup. Do the Japanese owners have some influence here? We adjust our strategy slightly this year to allow for the Japanese funny business.
- How we will be betting:
 - ⇒ We firstly put an each way bet on Admire Rakti despite carrying a very heavy weight.
 - ⇒ We then place a bet on the top horse in our model
 - ⇒ And also go for the trifecta using the top quartile of horses. This best mirrors the way we (quants) approach equity investing.
- The best way to implement the trifecta strategy is via a 'box trifecta' on the top 6 horses in the model (see your local bookie for a description of this bet).
- We must stress again however that this model is not intended to be taken seriously. The Quant team has very limited knowledge of horse racing and the purpose of this article is primarily fun.
- And... Past performance is no indication of future returns. Happy punting!

Important disclosures:

Recommendation definitions

Macquarie - Australia/New Zealand

Outperform – return >3% in excess of benchmark return Neutral – return within 3% of benchmark return Underperform – return >3% below benchmark return

Benchmark return is determined by long term nominal GDP growth plus 12 month forward market dividend yield

Macquarie - Asia/Europe

Outperform – expected return >+10% Neutral – expected return from -10% to +10% Underperform – expected return <-10%

Macquarie First South - South Africa

Outperform – expected return >+10% Neutral – expected return from -10% to +10% Underperform – expected return <-10%

Macquarie - Canada

Outperform – return >5% in excess of benchmark return Neutral – return within 5% of benchmark return Underperform – return >5% below benchmark return

Macquarie - USA

Outperform (Buy) – return >5% in excess of Russell 3000 index return

Neutral (Hold) – return within 5% of Russell 3000 index

Underperform (Sell)– return >5% below Russell 3000 index return

Volatility index definition*

This is calculated from the volatility of historical price movements.

Very high-highest risk – Stock should be expected to move up or down 60–100% in a year – investors should be aware this stock is highly speculative.

High – stock should be expected to move up or down at least 40–60% in a year – investors should be aware this stock could be speculative.

Medium – stock should be expected to move up or down at least 30–40% in a year.

Low-medium – stock should be expected to move up or down at least 25–30% in a year.

Low – stock should be expected to move up or down at least 15–25% in a year.

* Applicable to Asia/Australian/NZ/Canada stocks

Recommendations - 12 months

Note: Quant recommendations may differ from Fundamental Analyst recommendations

Financial definitions

All "Adjusted" data items have had the following adjustments made:

Added back: goodwill amortisation, provision for catastrophe reserves, IFRS derivatives & hedging, IFRS impairments & IFRS interest expense Excluded: non recurring items, asset revals, property revals, appraisal value uplift, preference dividends & minority interests

EPS = adjusted net profit / efpowa*

ROA = adjusted ebit / average total assets

ROA Banks/Insurance = adjusted net profit /average total assets

ROE = adjusted net profit / average shareholders funds Gross cashflow = adjusted net profit + depreciation *equivalent fully paid ordinary weighted average number of shares

All Reported numbers for Australian/NZ listed stocks are modelled under IFRS (International Financial Reporting Standards).

Recommendation proportions - For quarter ending 30 September 2014

	AU/NZ	Asia	RSA	USA	CA	EUR
Outperform	48.73%	59.90%	35.63%	42.00%	60.28%	42.11% (for US coverage by MCUSA, 6.09% of stocks followed are investment banking clients)
Neutral	33.76%	24.97%	39.08%	52.67%	36.17%	38.42% (for US coverage by MCUSA, 8.12% of stocks followed are investment banking clients)
Underperform	17.52%	15.13%	25.29%	5.33%	3.55%	19.47% (for US coverage by MCUSA, 0.51% of stocks followed are investment banking clients)

Company-specific disclosures:

Important disclosure information regarding the subject companies covered in this report is available at www.macquarie.com/disclosures.

Analyst certification:

The views expressed in this research accurately reflect the personal views of the analyst(s) about the subject securities or issuers and no part of the compensation of the analyst(s) was, is, or will be directly or indirectly related to the inclusion of specific recommendations or views in this research. The analyst principally responsible for the preparation of this research receives compensation based on overall revenues of Macquarie Group Ltd ABN 94 122 169 279 (AFSL No. 318062) (MGL) and its related entities (the Macquarie Group) and has taken reasonable care to achieve and maintain independence and objectivity in making any recommendations.

General disclaimers:

Macquarie Securities (Australia) Ltd; Macquarie Capital (Europe) Ltd; Macquarie Capital Markets Canada Ltd; Macquarie Capital Markets North America Ltd; Macquarie Capital (USA) Inc; Macquarie Capital Securities Ltd and its Taiwan branch; Macquarie Capital Securities (Singapore) Pte Ltd; Macquarie Securities (NZ) Ltd; Macquarie First South Securities (Pty) Limited; Macquarie Capital Securities (India) Pvt Ltd; Macquarie Capital Securities (Malaysia) Sdn Bhd; Macquarie Securities Korea Limited and Macquarie Securities (Thailand) Ltd are not authorized deposit-taking institutions for the purposes of the Banking Act 1959 (Commonwealth of Australia), and their obligations do not represent deposits or other liabilities of Macquarie Bank Limited ABN 46 008 583 542 (MBL) or MGL. MBL does not guarantee or otherwise provide assurance in respect of the obligations of any of the above mentioned entities. MGL provides a guarantee to the Monetary Authority of Singapore in respect of the obligations and liabilities of Macquarie Capital Securities (Singapore) Pte Ltd for up to SGD 35 million. This research has been prepared for the general use of the wholesale clients of the Macquarie Group and must not be copied, either in whole or in part, or distributed to any other person. If you are not the intended recipient you must not use or disclose the information in this research in any way. If you received it in error, please tell us immediately by return e-mail and delete the document. We do not guarantee the integrity of any e-mails or attached files and are not responsible for any changes made to them by any other person. MGL has established and implemented a conflicts policy at group level (which may be revised and updated from time to time) (the "Conflicts Policy") pursuant to regulatory requirements (including the FCA Rules) which sets out how we must seek to identify and manage all material conflicts of interest. Nothing in this research shall be construed as a solicitation to buy or sell any security or product, or to engage in or refrain from engaging in any transaction. In preparing this research, we did not take into account your investment objectives, financial situation or particular needs. Macquarie salespeople, traders and other professionals may provide oral or written market commentary or trading strategies to our clients that reflect opinions which are contrary to the opinions expressed in this research. Macquarie Research produces a variety of research products including, but not limited to, fundamental analysis, macro-economic analysis, quantitative analysis, and trade ideas. Recommendations contained in one type of research product may differ from recommendations contained in other types of research, whether as a result of differing time horizons, methodologies, or otherwise. Before making an investment decision on the basis of this research, you need to consider, with or without the assistance of an adviser, whether the advice is appropriate in light of your particular investment needs, objectives and financial circumstances. There are risks involved in securities trading. The price of securities can and does fluctuate, and an individual security may even become valueless. International investors are reminded of the additional risks inherent in international investments, such as currency fluctuations and international stock market or economic conditions, which may adversely affect the value of the investment. This research is based on information obtained from sources believed to be reliable but we do not make any representation or warranty that it is accurate, complete or up to date. We accept no obligation to correct or update the information or opinions in it. Opinions expressed are subject to change without notice. No member of the Macquarie Group accepts any liability whatsoever for any direct, indirect, consequential or other loss arising from any use of this research and/or further communication in relation to this research. Clients should contact analysts at, and execute transactions through, a Macquarie Group entity in their home jurisdiction unless governing law permits otherwise. The date and timestamp for above share price and market cap is the closed price of the price date. #CLOSE is the final price at which the security is traded in the relevant exchange on the date indicated. Country-specific disclaimers:

Australia: În Australia, research is issued and distributed by Macquarie Securities (Australia) Ltd (AFSL No. 238947), a participating organisation of the Australian Securities Exchange. New Zealand: In New Zealand, research is issued and distributed by Macquarie Securities (NZ) Ltd, a NZX Firm. Canada: In Canada, research is prepared, approved and distributed by Macquarie Capital Markets Canada Ltd, a participating organisation of the Toronto Stock Exchange, TSX Venture Exchange & Montréal Exchange. Macquarie Capital Markets North America Ltd., which is a registered broker-dealer and member of FINRA, accepts responsibility for the contents of reports issued by Macquarie Capital Markets Canada Ltd in the United States and sent to US persons. Any US person wishing to effect transactions in the securities described in the reports issued by Macquarie Capital Markets Canada Ltd should do so with Macquarie Capital Markets North America Ltd. The Research Distribution Policy of Macquarie Capital Markets Canada Ltd is to allow all clients that are entitled to have equal access to our research. United Kingdom: In the United Kingdom, research is issued and

distributed by Macquarie Capital (Europe) Ltd, which is authorised and regulated by the Financial Conduct Authority (No. 193905). Germany: In Germany, this research is issued and/or distributed by Macquarie Capital (Europe) Limited, Niederlassung Deutschland, which is authorised and regulated by the UK Financial Conduct Authority (No. 193905). and in Germany by BaFin. France: In France, research is issued and distributed by Macquarie Capital (Europe) Ltd, which is authorised and regulated in the United Kingdom by the Financial Conduct Authority (No. 193905). Hong Kong & Mainland China: In Hong Kong, research is issued and distributed by Macquarie Capital Securities Ltd, which is licensed and regulated by the Securities and Futures Commission. In Mainland China, Macquarie Securities (Australia) Limited Shanghai Representative Office only engages in nonbusiness operational activities excluding issuing and distributing research. Only non-A share research is distributed into Mainland China by Macquarie Capital Securities Ltd. Japan: In Japan, research is issued and distributed by Macquarie Capital Securities (Japan) Limited, a member of the Tokyo Stock Exchange, Inc. and Osaka Securities Exchange Co. Ltd (Financial Instruments Firm, Kanto Financial Bureau (kin-sho) No. 231, a member of Japan Securities Dealers Association and The Financial Futures Association of Japan and Japan Investment Advisers Association). India: In India, research is issued and distributed by Macquarie Capital Securities (India) Pvt. Ltd. (CIN: U65920MH1995PTC090696), formerly known as Macquarie Capital (India) Pvt. Ltd., 92, Level 9, 2 North Avenue, Maker Maxity, Bandra Kurla Complex, Bandra (East), Mumbai – 400 051, India, which is a SEBI registered stockbroker having membership with National Stock Exchange of India Limited (INB231246738) and BSE Limited (INB011246734). Malaysia: In Malaysia, research is issued and distributed by Macquarie Capital Securities (Malaysia) Sdn. Bhd. (Company registration number: 463469-W) which is a Participating Organisation of Bursa Malaysia Berhad and a holder of Capital Markets Services License issued by the Securities Commission. Taiwan: In Taiwan, research is issued and distributed by Macquarie Capital Securities Ltd, Taiwan Branch, which is licensed and regulated by the Financial Supervisory Commission. No portion of the report may be reproduced or quoted by the press or any other person without authorisation from Macquarie. Nothing in this research shall be construed as a solicitation to buy or sell any security or product. Research Associate(s) in this report who are registered as Clerks only assist in the preparation of research and are not engaged in writing the research. Thailand: In Thailand, research is produced with the contribution of Kasikorn Securities Public Company Limited, issued and distributed by Macquarie Securities (Thailand) Ltd. Macquarie Securities (Thailand) Ltd. is a licensed securities company that is authorized by the Ministry of Finance, regulated by the Securities and Exchange Commission of Thailand and is an exchange member of the Stock Exchange of Thailand. Macquarie Securities (Thailand) Limited and Kasikorn Securities Public Company Limited have entered into an exclusive strategic alliance agreement to broaden and deepen the scope of services provided to each parties respective clients. The strategic alliance does not constitute a joint venture. The Thai Institute of Directors Association has disclosed the Corporate Governance Report of Thai Listed Companies made pursuant to the policy of the Securities and Exchange Commission of Thailand. Macquarie Securities (Thailand) Ltd does not endorse the result of the Corporate Governance Report of Thai Listed Companies but this Report can be accessed at: http://www.thai-iod.com/en/publications.asp?type=4. South Korea: In South Korea, unless otherwise stated, research is prepared, issued and distributed by Macquarie Securities Korea Limited, which is regulated by the Financial Supervisory Services. Information on analysts in MSKL is disclosed at

http://dis.kofia.or.kr/websquare/index.jsp?w2xPath=/wq/fundMqr/DISFundMqrAnalystStut.xml&divisionId=MDIS03002001000000&serviceId=SDIS03002 001000. South Africa: In South Africa, research is issued and distributed by Macquarie First South Securities (Pty) Limited, a member of the JSE Limited. Singapore: In Singapore, research is issued and distributed by Macquarie Capital Securities (Singapore) Pte Ltd (Company Registration Number: 198702912C), a Capital Markets Services license holder under the Securities and Futures Act to deal in securities and provide custodial services in Singapore. Pursuant to the Financial Advisers (Amendment) Regulations 2005, Macquarie Capital Securities (Singapore) Pte Ltd is exempt from complying with sections 25, 27 and 36 of the Financial Advisers Act. All Singapore-based recipients of research produced by Macquarie Capital (Europe) Limited, Macquarie Capital Markets Canada Ltd, Macquarie First South Securities (Pty) Limited and Macquarie Capital (USA) Inc. represent and warrant that they are institutional investors as defined in the Securities and Futures Act. United States: In the United States, research is issued and distributed by Macquarie Capital (USA) Inc., which is a registered broker-dealer and member of FINRA. Macquarie Capital (USA) Inc., accepts responsibility for the content of each research report prepared by one of its non-US affiliates when the research report is distributed in the United States by Macquarie Capital (USA) Inc. Macquarie Capital (USA) Inc.'s affiliate's analysts are not registered as research analysts with FINRA, may not be associated persons of Macquarie Capital (USA) Inc., and therefore may not be subject to FINRA rule restrictions on communications with a subject company, public appearances, and trading securities held by a research analyst account. Information regarding futures is provided for reference purposes only and is not a solicitation for purchases or sales of futures. Any persons receiving this report directly from Macquarie Capital (USA) Inc. and wishing to effect a transaction in any security described herein should do so with Macquarie Capital (USA) Inc. Important disclosure information regarding the subject companies covered in this report is available at www.macquarie.com/research/disclosures, or contact your registered representative at 1-888-MAC-STOCK, or write to the Supervisory Analysts, Research Department, Macquarie Securities, 125 W.55th Street, New York, NY 10019.

© Macquarie Group

Auckland Tel: (649) 377 6433	Bangkok Tel: (662) 694 7999	Calgary Tel: (1 403) 294 9541	Denver Tel: (303) 952 2800	Frankfurt Tel: (069) 509 578 000	Geneva Tel: (41) 22 818 7777	Hong Kong Tel: (852) 2823 3588
Jakarta Tel: (62 21) 515 1818	Johannesburg Tel: (2711) 583 2000	Kuala Lumpur Tel: (60 3) 2059 8833	London Tel: (44 20) 3037 2000	Manila Tel: (63 2) 857 0888	Melbourne Tel: (613) 9635 8139	Mumbai Tel: (91 22) 6653 3000
Munich Tel: (089) 2444 31800	New York Tel: (1 212) 231 2500	Paris Tel: (33 1) 7842 3823	Perth Tel: (618) 9224 0888	Seoul Tel: (82 2) 3705 8500	Shanghai Tel: (86 21) 6841 3355	Singapore Tel: (65) 6601 1111
Sydney Tel: (612) 8232 9555	Taipei Tel: (886 2) 2734 7500	Tokyo Tel: (81 3) 3512 7900	Toronto Tel: (1 416) 848 3500	Vancouver Tel: (1 604) 605 3944		

Available to clients on the world wide web at www.macquarieresearch.com and through Thomson Financial, FactSet, Reuters, Bloomberg, and CapitallQ.





(44 20) 3037 4036 (612) 8232 5157

(852) 3922 5494

(612) 8232 1060

(612) 8232 9786

(612) 8232 7628

(612) 8232 3935

(612) 8237 0645

(612) 8232 8930

(612) 8232 8676

(612) 8232 7781

Equities

Research

Head of Equity Research	
John O'Connell (Global)	(612) 8232 7544
Paul Checchin (Australia)	(612) 8232 4197
Retail / Consumer	
Paul Checchin	(612) 8232 4197
Rob Freeman	(612) 8237 1152
Energy	
Adrian Wood	(612) 8232 8531
Kirit Hira	(612) 8232 9692
ESG	
Jodie Bannan	(612) 8232 2999
Deana Mitchell (Maternity leave)	(612) 8232 4576
Financials	
Banks	
Michael Wiblin	(612) 8232 6089
Anita Stanley	(612) 8232 9869
Insurance & Diversified Finan	
Tim Lawson Bryan Raymond	(612) 8237 7332 (612) 8232 2740
Healthcare / Food & Bev	(012) 0232 21 40
	(040) 0000 4400
Dr Craig Collie Ben Tedder	(612) 8232 4130 (612) 8232 5387
Industrials	(012) 0202 0007
Capital Goods John Purtell	(612) 8232 8633
Infrastructure	(012) 0232 0033
Ian Myles	(612) 8232 4157
Transportation	(= :=, ==== : :0:
Sam Dobson	(612) 8232 9986
Chemicals, D&C, Packaging,	Builders, Steel
John Purtell	(612) 8232 8633

Resources Leaders		Quantitative		
Adrian Wood	(612) 8232 8531	Gurvinder Brar (Global)		
Matthew Fist	(612) 8237 8521	John Conomos (Australia)		
Emerging Resources		Burke Lau (Hong Kong) Jeremy Lamplaugh		
Hayden Bairstow	(618) 9224 0838	Data Services		
Ben Crowley	(618) 9224 0839	Data Services		
Real Estate		Sheridan Duffy		
Paul Checchin	(612) 8232 4197	Economics and Strat		
Rob Freeman	(612) 8237 1152	Tanya Branwhite (Strategy)		
Telcos / Media / Tourism	& Leisure	Richard Gibbs (Head of Eco Matthew Brooks (Global)		
Andrew Levy	(612) 8232 5165	James McIntyre (Australia)		
Andrew Russell	(612) 8232 9390	Rikki Bannan (Strategy)		
Utilities				
Ian Myles	(612) 8232 4157	Find our research at		
Commodities & Precious	Metals	Macquarie: www.m Thomson: www.th		
Colin Hamilton (Global)	(44 20) 3037 4061	Reuters: www.kr		
Jim Lennon (London)	(44 20) 3037 4271	Bloomberg: MAC G		
Graeme Train (Shanghai)	(8621) 2412 9035	Factset: http://w		
New Zealand		CapitalIQ www.ca Contact Gareth Warfield f		
Stephen Hudson	(649) 363 1414			
Warren Doak	(649) 363 1416	See and hear our ana		
Daniel Frost	(649) 363 1474	www.macquarie.com.au/r		
Nick Mar	(649) 363 1476			

Andrew Levy (Telecommunications) (612) 8232 5165

(612) 8232 4439

(618) 9224 0867

(612) 8232 5144

(612) 8232 6422 (612) 8232 3208

Emerging Leaders - Industrials

Adam Simpson

Peter Steyn

(612) 8237 2313

(612) 8237 3523

Jennifer Kruk

Michael Higgins

Calaa Tradina

Andrew Wackett

		•
	Sheridan Duffy	
_	Economics a	ind Strategy
_	Tanya Branwhite Richard Gibbs (H Matthew Brooks James McIntyre Rikki Bannan (St	Head of Economics) (Global) (Australia)
_	Find our rese	earch at
_	Macquarie: Thomson:	www.macquarie
	Reuters: Bloomberg:	www.knowledge
	Factset:	http://www.facts
	CapitalIQ	www.capitaliq.c
_	Contact Gareth	Warfield for acces
		r our analysts a e.com.au/macquari
	Toll free from	n overseas
	Canada	1800 989 8
_	Hong Kong	800 96 204
	lanan	0053 161 6

Syndication

Paul Staines

h at ww.macquarie.com.au/research ww.thomson.com/financial ww.knowledge.reuters.com AC GO tp://www.factset.com/home.aspx . ww.capitaliq.com field for access (612) 8232 3207 r analysts at n.au/macquariedigital erseas 1800 989 8159 800 96 2049

0053 161 6437 Japan 1888 622 7862 New York Singapore 800 616 1037

Email addresses $\underline{\textbf{FirstName.Surname@macquarie.com}}$ eg. john.oconnell@macquarie.com

Sales

Liam Farlow

Pelen Ji

Equities	
Dan Ritchie (Australia)	(612) 8232 3124
Dave Roberton (New Zealand)	(649) 363 1498
Sales	
Matt Nacard (Head of Sales)	(612) 8232 8518
Kristen Edmond (Australia)	(612) 8232 3111
Gavin Maher (Australia)	(612) 8232 4151
Nick Rehak (Australia)	(612) 8232 4053
Charlotte Edelman (Australia)	(612) 8232 4565
Mike Johnson	
(Desk Head – Hong Kong)	(852) 3922 2050
Adam Millhouse (Hong Kong)	(852) 3922 2055
Dan Pittorino (Desk Head - London)	(44 20) 3037 4831
Andrew Haigh (London)	(44 20) 3037 4843
Clare McCartney (London)	(44 20) 3037 4833
Brendan Waller	
(Desk Head - Melbourne)	(613) 9635 8177
Leighton Patrick	
(Desk Head - New York)	(1 212) 231 2552
Rowly Hirst (New York)	(1 212) 231 2553
Michael McNair (New York)	(1 212) 231 2571

Sales Trading	
Ben Clifford (Head of Sales Trading)	(612) 8232 4012
Sam Molina (Sydney)	(612) 8232 5935
John Ogle (Sydney)	(612) 8232 3118
Francis Sarks (Sydney)	(612) 8232 4458
Ben Suttie (Sydney)	(612) 8232 0912
Antony Kirwan (Sydney)	(612) 8232 4003
John Alessi (Melbourne)	(613) 9635 9183
Jon Holland (Auckland)	(649) 363 1471
Mike Keen (London)	(44 20) 3037 4905
Andrew Donald (Melbourne)	(613) 9635 8270
Trading	
Tim Shaw (Desk Head – Sydney).	(612) 8232 4386
Specialist Sales	
Julia Thomas (Property)	(613) 9635 9323
Phil Zammit (Emerging Leaders)	(612) 8232 3122
Owen Johnston (Emerging Leaders)	(612) 8232 3328
Alternative Strategies	
Kurt Dalton (Merger Arb)	(612) 8232 5943
Greg Mann (Equity Finance)	(612) 8232 1820
Shannon Donohoe (Stock Borrow & Loan)	(612) 8232 6997

Angus Firth	(612) 8232 4039
Kate Herfort	(612) 8232 5956
Fixed Income, Currencies &	Commodities
James Mactier (Metals & Energy)	(618) 9224 0612
Will Richardson (Currencies)	(612) 8232 3666
Sarah Milne (Fixed Income)	(44 20) 3037 4625
David Castle (Fixed Income)	(612) 8232 8300
Ian Miller (Futures)	(612) 8232 3555